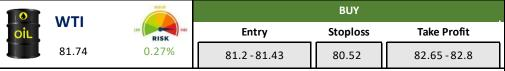
## **PMEX UPDATE**





The scrip is trading above its 200DMA. The RSI resides at 65.

0	RRENT	64300		BUY	
oiL	DREIVI	RISK	Entry	Stoploss	Take Profit
	85.27	0.20%	84.7 - 84.9	84.01	86 - 86.2

The scrip is trading above its 200DMA. The RSI resides at 65.

Walta.	GOLD	MERCH		SELL	
1Ds 859.9	GOLD	RISK	Entry	Stoploss	Take Profit
	1,972.35	0.13%	1973 - 1970	1,981.2	1960 - 1955

The scrip is trading above its 50DMA. The RSI resides at 52.

1	GAS	BESTON		BUY	
	GAS	RISK HICH	Entry	Stoploss	Take Profit
	2.57	0.39%	2.55 - 2.558	2.51	2.59 - 2.61

The scrip's 50DMA support resides at 2.523. while RSI stands at 52.

DREGIT	PLATIN	ILINA 🦱		SELL	
PLATINUM	PLATIN	RISK	Entry	Stoploss	Take Profit
005000 640574	922.3	0.19%	930 - 927	936.92	917 - 914

The scrip is trading below its 50DMA. The RSI resides at 39.

1300	SILVER	013110		SELL	
HISTINE	SILVER	RISK	Entry	Stoploss	Take Profit
1 OUNCE	23.67	-0.19%	23.6 - 23.55	23.81	23.26 - 23

The scrip's 50MA resistance resides at 23.838. while RSI stands at 43.

COPPER	8131(a)		SELL	
COPPER	RISK	Entry	Stoploss	Take Profit
3.90	-0.03%	3.9135 - 3.9098	3.94	3.85 - 3.83

Copper Futures crossed its 200DMA. The RSI stands at 52.

$\sim$	COTTON	MERICA		SELL	
	COTTON	RISK	Entry	Stoploss	Take Profit
9	84.73	0.02%	85 - 84.8	85.35	83.7 - 83

The scrip has 50DMA support at 82.89. The RSI stands at 53.

DOW	013110		BUY	
DOW	RISK	Entry	Stoploss	Take Profit
35,407	0.24%	35320 - 35380	35,173	35500 - 35600

The scrip has 50DMA support at 34505. RSI stands at 58.

The index has 50 DMA support at 4441. RSI stands near 52.

Abbasi and Company (Private) Limited

S&P 500

Entry

Stoploss

Take Profit

4,544

0.40%

4525 - 4530

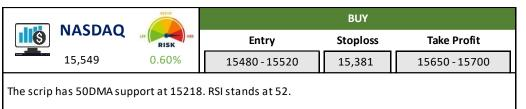
4,503

4570 - 4580

<sup>\*</sup> The risk meter is the graphical representation of the probability of the success of the trading signal.

## PMEX UPDATE





6000	LICD IDV	00000		BUY						
	USD-JPY	RISK	Entry	Stoploss	Take Profit					
	142.38	-0.10%	142.1 - 142.2	141.62	143 - 143.2					
The scrip	The scrip is trading above its 50DMA. RSI stands near 55.									

ELIP LICE	Milled		SELL						
EUR-USD	RISK	Entry	Stoploss	Take Profit					
1.0954	0.12%	1.096 - 1.095	1.0989	1.092 - 1.088					
The scrip has 50DMA support at 1.0933. RSI stands at 44.									

	GBP-USD	District Control of the Control of t		SELL						
	GDP-USD	RISK	Entry	Stoploss	Take Profit					
	1.2721	0.16%	1.273 - 1.272	1.2769	1.265 - 1.262					
The scrip has 50DMA resistance at 1.2734. RSI stands at 43.										

## **Major Headlines**

### Oil prices rise on bigger supply cuts; payrolls in focus

Oil prices rose on Friday and were set for a sixth straight U.S. stock futures were trading little changed on Thursday positive week as major producers Saudi Arabia and Russia extended recent supply cuts, although gains were limited ahead of key U.S. payrolls data. The world's biggest oil producers said on Thursday that they will push their respective supply cuts until end-December and potentially beyond Saudi Arabia will maintain its 1 million see more

### Gold prices creep higher ahead of nonfarm payrolls, copper USD/JPY Price Analysis: Fades bounce off key support zone GBP/USD gains momentum above the 1.2730 area, all eyes are rises

Gold prices rose slightly on Friday as traders hunkered down USD/JPY holds lower grounds near 142.50, clings to mild losses The GBP/USD pair holds a positive note and snaps a four-day before key labor data that is expected to factor into U.S. monetary policy, while copper caught some bids ahead of more cues on Chinese stimulus measures. see more...

## Dow futures trade higher as Apple, Amazon report

night amid high profile earnings reports from Apple Inc EUR/USD clings to mild gains around 1.0960 as traders in (NASDAQ:AAPL) and Amazon.com Inc (NASDAQ:AMZN), while Europe brace for a volatile Friday filled with multiple top-tier market participants look ahead to key nonfarm payrolls data data/events. While preparing for the key catalysts, the Euro set to be released early on Friday. By 7:20pm ET (11:20pm GMT) Dow Jones Futures were up 0.1%, S&P 500 Futures it struggles to overcome the one-month low. Among the frontadded 0.2% and Nasdag 100 Futures lifted 0.3%. see more...

# surrounding 142.00 as US NFP looms

pullback could be linked to the market's positioning see more...

EUR/USD Price Analysis: Euro nears key 1.0980 hurdle as Eurozone Retail Sales, US NFP loom

pair defends the previous day's recovery from the 100-SMA as line data, Germany's Factory Orders and Eurozone see more...

## on US NFP

amid early Friday morning in Europe after reversing from the losing streak during the early Asian session on Friday. The highest level in a month the previous day. The Yen pair's latest major pair currently trades at 1.2730, gaining 0.17% for the day. The Bank of England (BoE) raised interest rates see more...

Abbasiand Company (Private) Limited

<sup>\*</sup> The risk meter is the graphical representation of the probability of the success of the trading signal.

## **ECONOMIC CALENDAR**



Event	Dates	Time	Currency	Importance	Actual	Forecast	Previous
Manufacturing PMI (Jul)	31-Jul-23	6:30 AM	USD	High Volatility	49.3	49.2	49
CPI (YoY) (Jul)	31-Jul-23	2:00 PM	USD	High Volatility	5.30%	5.30%	5.50%
S&P Global/CIPS UK Manufacturing PMI (Jul)	1-Aug-23	1:30 PM	GBP	High Volatility	46.4	46.8	46
ISM Manufacturing PMI (Jul)	1-Aug-23	7:00 PM	USD	High Volatility	42.6	42.8	41.8
JOLTs Job Openings (Jun)	1-Aug-23	7:00 PM	USD	High Volatility	9.582M	9.610M	9.616M
ADP Nonfarm Employment Change (Jul)	2-Aug-23	5:15 PM	USD	High Volatility	324K	189K	455K
Crude Oil Inventories	2-Aug-23	7:30 PM	USD	High Volatility	-17.049M	-0.071M	-0.600M
BoE Interest Rate Decision (Aug)	3-Aug-23	4:00 PM	USD	High Volatility	5.25%	5.25%	5.00%
Initial Jobless Claims	3-Aug-23	5:30 PM	USD	High Volatility	227K	227K	221K
S&P Global US Services PMI (Jul)	3-Aug-23	6:45 PM	USD	High Volatility	52.3	52.4	54.4
ISM Non-Manufacturing PMI (Jul)	3-Aug-23	7:00 PM	USD	High Volatility	52.7	53	53.9
ISM Non-Manufacturing Prices (Jul)	3-Aug-23	7:00 PM	USD	High Volatility	56.8	52.1	54.1
Average Hourly Earnings (MoM) (Jul)	4-Aug-23	5:30 PM	USD	High Volatility		0.30%	0.40%
Nonfarm Payrolls (Jul)	4-Aug-23	5:30 PM	USD	High Volatility		200K	209K
Unemployment Rate (Jul)	4-Aug-23	5:30 PM	USD	High Volatility		3.60%	3.60%

Source: Investing.com

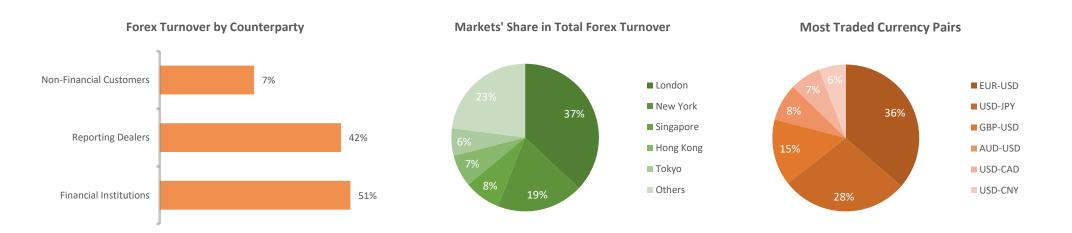
Abbasiand Company (Private) Limited

## **FOREX MARKETS' STATISTICS**





Note: This chart shows the normal forex trading times of all the major forex trading centers across the globe in Pakistan Standard Time.



Sources: ACPL Research, Forexmarkethours, Dailyfx, Ig

Abbasiand Company (Private) Limited

## **DISCLAIMER**

This report has been prepared by Abbasi and Company (Private) Limited and is provided for information purposes only. Abbasi and Company (Private) Limited (ACPL) is engaged in brokerage business of commodities futures in Pakistan and to provide the trading/ execution facility on Pakistan Mercantile Exchange (PMEX). There is risk of loss in trading in derivatives (futures). The author, directors and other employees of Abbasi and Company (Private) Limited and its affiliates cannot be held responsible for any loss in trading. Futures; futures on margin carries a high level of risk and may not be suitable for all investors. The high degree of leverage can work against the investor/ traders. Before deciding to invest in Commodity derivatives, you should carefully consider your investment objectives, level of experience, and risk appetite. The possibility exists that you could sustain a loss of some or all of your initial investment and therefore you should not invest money that you cannot afford to lose. You should be aware of all the risks associated with futures trading in commodities and other financial products. We take no responsibility for any loss made in investment on any instruments through us. In any event Abbasi and Company (Private) Limited, its affiliates, directors and employees cannot be held responsible for any loss in trading due to any problem in connectivity; failure of system; technical problem in the software or any other reason whatever.

All the reports/ recommendations/ trading calls/ opinions are advisory in nature and contains the opinions of the author, which are not to be construed as investment advices. The author, directors and other employees of Abbasi and Company (Private) Limited and its affiliates cannot be held responsible for the accuracy of the information presented herein or for the results of the positions taken based on the opinions expressed in the reports/ views from Abbasi and Company (Private) Limited. All the views/ recommendations/ trading calls and opinions are based on

Derivatives trading involve substantial risk. The valuation of the underlying may fluctuate, and as a result, clients may lose their entire original investment. In no event should the content of this research report be construed as an express or an implied promise, guarantee or implication by, or from, Abbasi and Company (Private) Limited that you will profit or that losses can, or will be, limited in any manner whatsoever. Past results are no indication of future performance. The information provided in this report is intended solely for informative purposes and is obtained from sources believed to be reliable. Information is in no way guaranteed. No guarantee of any kind is implied or possible where projections of future conditions are attempted. Investments in securities market are subject to market risks, read all the related documents carefully before investing.

All rights reserved by Abbasi and Company (Private) Limited. This report or any portion hereof may not be reproduced, distributed, or published by any person for any purpose whatsoever. Nor can it be sent to a third party without prior consent of Abbasi and Company (Private) Limited. Action could be taken for unauthorized reproduction, distribution, or publication.

The research analyst, primarily involved in the preparation of this report, certifies that (1) the views expressed in this report accurately reflect his/her personal views about the subject commodity/index /currency pair and (2) no part of his/her compensation was, is or will be directly or indirectly related to the specific recommendations or views expressed in this report.

### **DISCLOSURE**

Following exchange rates are used to convert investment and profit values:

- USD/PKR: 287.60
- JPY/PKR: 2.03

To arrive at our Target Price, Abbasi & Company (Private) Limited uses following methods:

- Technical Analysis
- Fundamental Analysis

Furthermore, profit and returns are inclusive of all expenses including PMEX Fee, ACPL Fee & Sales Tax

#### RESEARCH DISSEMINATION POLICY

Abbasi & Company (Private) Limited endeavors to make all reasonable efforts to disseminate research to all eligible clients in a timely manner through either physical or electronic distribution such as email, fax mail etc. Nevertheless, all clients may not receive the material at the same time.

### PREPARED BY

Muhammad Umair Phone: (+92) 42 38302028

Abbasiand Company (Private) Limited

Email: umairjaved@abbasiandcompany.com

### RESEARCH DEPARTMENT

6 - Shadman, Lahore Phone: (+92) 42 38302028; Ext: 116, 117 Email: research@abbasiandcompany.com web: www.abbasiandcompany.com

### **HEAD OFFICE**

6 - Shadman, Lahore Phone: (+92) 42 38302028 Email: support@abbasiandcompany.com web: www.abbasiandcompany.com